

SC HYDRAULIC ENGINEERING CORPORATION

1130 Columbia Street - Brea, California 92821 - USA • Phone (714) 257-4800 - Fax (714) 257-4810

FLOW CONTROL & AIR PILOT SWITCH VALVES



A "High Pressure" History...

An innovator and pioneer in the field of hydraulic engineering, SC Hydraulic has been manufacturing air-driven liquid pumps for more than a half of a century.

Founded in 1953 by Bob Vedder and Willie Mohler, the company started with only a few core



products. Basically air-driven liquid pumps. Today, SC Hydraulic's product line has expanded to include an extensive collection of air and gas boosters, power units, systems and selected highpressure valves.

The product line remained stable through the 1980s seeing successful operation in an everincreasing number of installations and applications, while sales grew through an expansion of distribution.

Under the leadership of Bob Vedder's daughter, Donna Perez, SC Hydraulic operates a state-ofthe-art 65,000 square-foot facility in Brea, California, and is well prepared for future growth and innovation.

Where Hydraulic Force Meets Custom Engineering

With products capable of achieving pressures exceeding 70,000 psig, SC Hydraulic Engineering Corp. is a force to be reckoned with in the field of hydraulic engineering.

SC Hydraulic manufactures a vast array of air-operated hydraulic pumps and boosters for a variety of industries. In addition to our current line of hydraulic products, we can work with you to custom design products to fit the exact specifications of your applications.

An international leader in hydraulic engineering, SC Hydraulic is staffed with educated and certified engineers. They are continually developing new products which are in sync with newly emerging applications, both in the United States and abroad.



In a 65,000 square foot facility, SC Hydraulic is capable of setting the industry's highest standard while maintaining the best delivery times

For Fluid Power...

Contact SC Hydraulic today, to find out more about our capabilities or for a technical data sheet.

3

OLD PART NUMBERS VERSUS NEW MODEL NUMBERS

SC Hydraulic Engineering has changed the model numbering codes for our flow control and air pilot switch valves. The purpose of the change is to ease the ordering and identification of our valves.

To help in the transition the following chart shows old part numbers and the new model coding.

OLD MODEL	NEW MODEL						
INLINE CHECK VALVES							
CV250	ICV-150-N-025						
CV375	ICV-100-T-037						
CV500	ICV-100-T-050						
CV1000	ICV-080-T-100						
AIR SEQUE	NCE VALVE						
70-1008A100	ASV-100-N-050						
PRESSURE RE	LEASE VALVES						
20-4000A060	PRC-060-N-100						
20-4001A100	PRC-100-N-050						
20-4000A200	PRC-200-N-050						
20-4000A300	PRC-300-N-HF9						
PUV-55	PRO-050-N-025						
PUV-120	PRO-011-N-025						
DIRECT ACTING	RELIEF VALVES						
20-5000S010	DRV-010-N-025						
20-5000S050	DRV-050-N-025						
20-5000S100	DRV-100-N-025						
20-5000S200	DRV-200-N-025						
20-5000S300	DRV-300-N-HF4						
20-5000S600	DRV-600-N-HF4						

OLD MODEL	NEW MODEL						
AIR PILOT SWITCH							
V10301-1	APS-100-01-N-025						
V10301-2	APS-070-02-N-025						
V10301-3	APS-051-03-N-025						
V10301-4	APS-013-04-N-025						
V10301-5	APS-148-05-N-025						
V10305-1	APS-100-06-N-025						
V10305-2	APS-070-07-N-025						
V10305-3	APS-050-08-N-025						
V10305-4	APS-012-09-N-025						
V10303-1	APS-005-10-N-025						
V10303-2	APS-002-11-N-025						
V10303-3	APS-001-12-N-025						
V10303-4	APS-000-13-N-025						
V10304-1	APS-005-14-N-025						
V10304-2	APS-002-15-N-025						
V10304-3	APS-001-16-N-025						
V10304-4	APS-000-17-N-025						

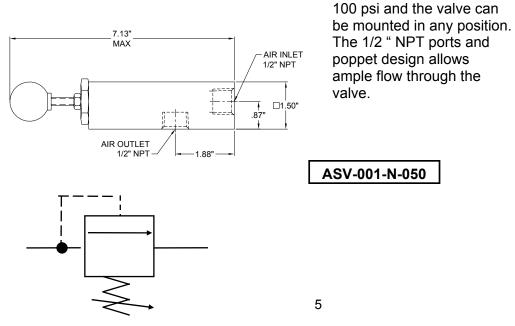
CV SERIES INLINE CHECK VALVES

SC Hydraulic Engineering inline check valves are designed for high shock loads using a ball check for positive sealing. The all stainless steel construction will handle most liquids or gas. Cracking pressure on all sizes is one to three psi.

MODEL NO.	"T" THREAD NPT	"H" DIM. HEX	"L" DIM.	Cv FACTOR	MAX. WORKING PRESSURE (PSI)	MATERIAL
ICV-150-N-025	1/4"	15/16"	2.37"	0.40	15,000	316 SS
ICV-100-T-037	3/8"	1 1/8"	2.88"	1.10	10,000	303 SS
ICV-100-T-050	1/2"	1 1/8"	3.44	1.95	10,000	303 SS
ICV-080-T-100	1"	1 1/2"	4.88	5.05	8,000	303 SS

AIR SEQUENCE VALVE

The **ASV-001-N-050** Air Sequence Valve is a normally closed adjustable pilot operated valve used to divert air pressure to a branch circuit after a set pressure is achieved. The internal pilot setting can be adjusted from 25 to





 $\leq \square$

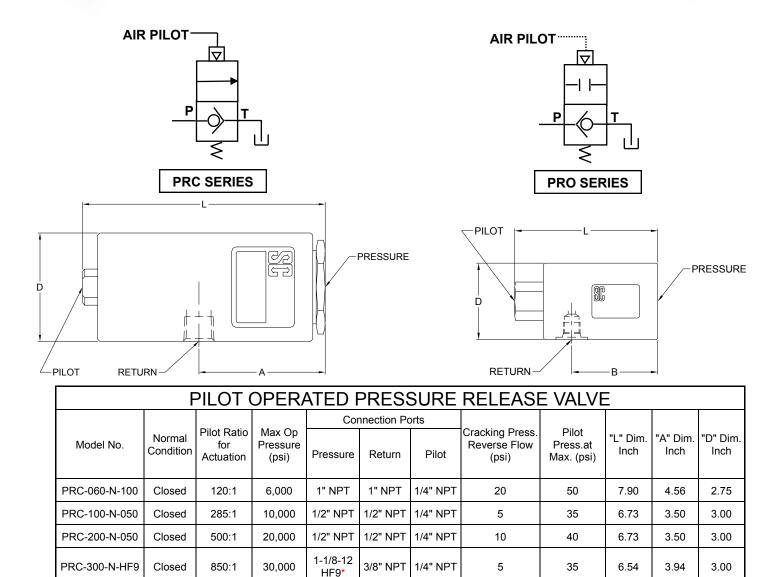
AlsaceFlow official distributor of SC-Hydraulics

8 avenue Dante, 67200 Strasbourg, France • Tel:+33 (0)9 73 67 55 65 • www.a-flow.com • mail@a-flow.com

PRO & PRC PRESSURE RELEASE VALVE

SC Pressure Release Valves are available in normally open and normally closed configurations. All of the valves are air actuated and are compatible with most fluids including water and synthetic compounds. Seals are Buna-N as standard (-N). Substitute " –V " for Viton[®] seals or "–E" for EPR.

Typically, pressure release valves are used to release pressure on single acting cylinders, hydrostatic test applications, or for providing a safety relief in a circuit.



* for 9/16 O.D. coned & threaded 40,000 psi tubing

55:1

120:1

5,000

11.000

1/4" NPT

1/4" NPT

Open

Open

PRO-050-N-025

PRO-011-N-025

1/4" NPT

1/4" NPT

N/A

N/A

90

90

3.75

3.75

1.50

1.50

1.75

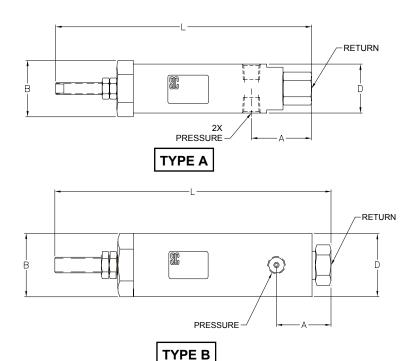
1.75

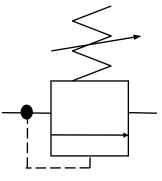
1/4" NPT

1/4" NPT

DRV DIRECT ACTING RELIEF VALVE

SC Hydraulic Engineering direct acting relief valves are available in 1/4" NPT and 9/16-18 60° cone high pressure fitting for relieving pressures from 100 to 60,000 psi. The stainless steel construction makes these valves suitable for hydraulic fluids, water and gas applications. Standard seal material is Buna-N (-N). Substitute a "-V" for Viton[®] or "-E" for EPR after the part number for these seals. Specify "-V" seals for gas applications.





DIRECT ACTING RELIEF VALVE										
Model No.	Туре	Adjustment Range	Connection Ports		Service	"L" Dim.	"A" Dim.	"B" Dim.	"D" Dim.	
			Inlet	Tank	0011100	Inch	Inch	Inch	Inch	
DRV-010-N-025	A	100 to 1,000 psig	2ea 1/4" NPT	1/4" NPT	Gas ** Liquid	7.31 Max	1.84	1.73	1.50 Ø	
DRV-050-N-025	A	500 to 5,000 psig	2ea 1/4" NPT	1/4" NPT	Gas ** Liquid	7.31 Max	1.84	1.73	1.50 Ø	
DRV-100-N-025	A	1,000 to 10,000 psig	2ea 1/4" NPT	1/4" NPT	Gas ** Liquid	7.85 Max	1.84	1.73	1.50 Ø	
DRV-200-N-HF4	В	5,000 to 20,000 psig	9/16-18 HF4*	9/16-18 HF4*	Gas ** Liquid	8.79 Max	1.76	2.02	2.00 Ø	
DRV-300-N-HF4	В	10,000 to 30,000 psig	9/16-18 HF4*	9/16-18 HF4*	Liquid	8.79 Max	1.76	2.02	2.00 Ø	
DRV-600-N-HF4	В	10,000 to 60,000 psig	9/16-18 HF4*	9/16-18 HF4*	Liquid	8.79 Max	1.76	2.02	2.00 Ø	

* for 1/4 O.D. coned & threaded 30K & 60K psi tubing

** Use Viton seals for gas applications

AlsaceFlow official distributor of SC-Hydraulics

8 avenue Dante, 67200 Strasbourg, France • Tel:+33 (0)9 73 67 55 65 • www.a-flow.com • mail@a-flow.com

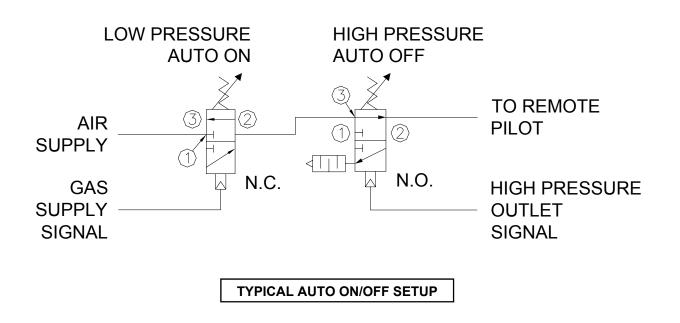
APS AIR PILOT SWITCH VALVE

The APS Air Pilot Switch consists of a high pressure sensor operator connected directly to a three-way air valve that can be operated either normally open (passing air) or closed (not passing air). The spring in the sensor applies a counteracting force to the switch and is adjustable within the spring range.

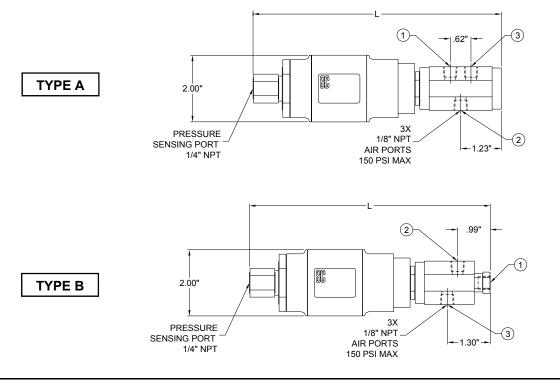
All air pilot switches are subject to deadband conditions, which should be considered when using the valve. A deadband is described as the

difference in pressure between a set point of sensing pressure and a pressure at which the air valve returns to the original position. Deadband conditions vary by pressure range in percentage with higher pressure conditions reducing the deadband range.

SC will preset the APS to a specified pressure if requested. Indicate if the switch is to activate under increasing or decreasing pressure condition. Consult SC for more information if needed.



APS AIR PILOT SWITCH VALVE



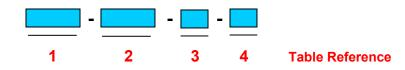
AIR PILOT SWITCH VALVE SELECTION									
Sys	System	Sensing Port		Adjustable Range (psig) Pressure setting at factory.		Air Valves 150 psig Maximum		Air Valve	
Model No.*	Туре	Order Code		N4.	Specify increasing/decreasing		Operating Pressure		Configure Option
	Code	Size	Max. Pressure	Normally Closed	Normally Open	Port Size	Cv Factor	Οριίση	
APS-100-01		01			3,500-10,000	2,400-10,000		.20 UP TO 11 SCFM	N.C. & N.O.
APS-070-02		02			1,400-7,000	940-6,400	1/8" npt		
APS-051-03	А	03	1/4" NPT	15,000 psi O ₂ = 5,000	800-5,100	700-4,600			
APS-013-04		04		02 - 3,000	340-1,300	260-1,200			
APS-148-05		05			3,500-14,800	2,500-12,000			
APS-100-06		06			3,500-10,000		1/8" npt	.13 UP TO 7 SCFM	N.C.
APS-070-07	в	07	1/4" NPT	15,000 psi O ₂ = 5,000	1,360-7,000				
APS-050-08		08	1/4 INF I		680-5,000				
APS-012-09		09			230-1,240				
APS-005-10		10			170-550	125-510		.20 UP TO 11 SCFM	N.O. & N.C.
APS-002-11	A	11	1/4" NPT	3,000 psi	70-210	50-190	1/8" npt		
APS-001-12	A	12	1/4 NP1		50-130	40-130			
APS-000-13		13			25-50	20-46			
APS-005-14		14			145-520		1/8" npt	.13 UP TO 7 SCFM	N.C.
APS-002-15	В	15	1/4" NPT		55-210				
APS-001-16	Б	16			30-135				
APS-000-17		17			15-45				

* Refer to "How to Order" page for complete model number callout.

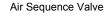
e model number callout. 9 AlsaceFlow official distributor of SC-Hydraulics

8 avenue Dante, 67200 Strasbourg, France • Tel:+33 (0)9 73 67 55 65 • www.a-flow.com • mail@a-flow.com

HOW TO ORDER TABLE



Example #1 ASV - 001 - N - 050






TABLE 1 ⁽¹⁾Valve Series

- ICV Inline Check Valve
- **ASV** Air Sequence Valve
- **PRC** Pressure Release Normally Closed
- **PRO** Pressure Release Normally Open
- **DRV** Direct Acting Relief Valve
- **APS** Air Pilot Switch Valve

TABLE 2 Max Operating Pressure

- Examples
- 000 Less than 100 PSI
- 001 100 PSI 010 1,000 PSI
- **011** 1,100 PSI
- 100 10,000 PSI
- **110** 11,000 PSI

Add Code Number on APS Valve Only (2)

Example #2 APS - 148-05 - N - 025

Air Pilot Switch Valve

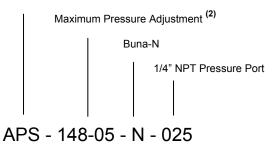


TABLE 3 ⁽³⁾ Seal Compound

- N Buna-N
- V Viton ™
- E EPR
- T PTFE

TABLE 4 ⁽³⁾ Pressure Port Size

- 025 1/4" NPT
- 037 3/8" NPT
- 050 1/2" NPT
- 100 1" NPT
- HF4 High Pressure for 60 KSI
- HF9 High Pressure for 40 KSI

Notes:

- 1. Refer to Conversion Page for Prior Model
- Number Callouts
- 2. Add Code Number on APS Valve
- 3. Not all options are available on all valves

AlsaceFlow official distributor of SC-Hydraulics 8 avenue Dante, 67200 Strasbourg, France • Tel:+33 (0)9 73 67 55 65 • www.a-flow.com • mail@a-flow.com

LIMITED WARRANTY

SC manufactured products are warranted free of original defects in material and workmanship for a period of one year from date of purchase to first user. This warranty does not include packing, seals or failures caused by lack of proper maintenance, incompatible fluids, foreign materials in the air media, in the fluid media or application of pressures beyond catalog ratings. Products believed to be originally defective may be returned, freight prepaid, for repair and/or replacement to the distributor, authorized service representative or to the factory. If upon inspection by the factory or authorized service representative and the problem is found to be originally defective material or workmanship, repair or replacement will be made at no charge for labor and materials, F.O.B. the point of repair or replacement. Permission to return under warranty should be requested prior to shipment. A Return Material Authorization Number (RMA), the original purchase date, purchase order number, serial number, model number, reason for return or other pertinent data to establish warranty claim must be included in the documentation to expedite the return or replacement to the owner.

If the unit has been disassembled, misused, or altered without prior **written** authorization, warranty is void. If it has been improperly reassembled or substitute parts have been used in place of factory manufactured parts, warranty is void.

Any modification to any SC product which you have made or may make in the future will void warranty. SC disclaims any and all liability obligation, or responsibility for the modified product, and for any claims, demands or causes of action for damage or for personal injuries resulting from the modification and/or use of such a modified SC product.

SC's obligation with respect to its products shall be limited to replacement, and in no event shall SC be liable for any loss or damage, consequential or special, of whatever kind or nature, or any other expense which may arise in connection with or as a result of such products or the use or incorporation thereof in a job. This warranty is expressly made in lieu of all other warranties of merchantability and fitness for a particular purpose. No express warranty and no implied warranties whether of merchantability or fitness for a particular purpose or otherwise, other than those expressly set forth above, shall apply to SC products. Distributed by:

